# How to Get your Foam Tested: **Produced Foam Test**





# Step 1: Choose your testing & service level

Contact us to tell us what kind of testing and what level of service you require.

For produced foam testing we offer two levels of service:

- Standard Service: 5-working days turnaround from receipt of sample.
- Express Service: 24-hour turnaround from receipt of sample (subject to availability).



# **Step 2: Collect your samples**

For each produced foam test, we require the following samples:

Foam concentrate: 1 litre
Produced foam: 1 litre
Induction water: 1 litre


Samples should be sent in clean, sealed, clearly labelled plastic bottles.





# **Step 3: Label your samples**

To make sure we are testing the correct foam and checking against the relevant parameters, we need certain information to be included on your sample, for example foam type, sample location and foam concentration (%).

Blank labels can be downloaded from our website, and an example can be seen here:









# **Step 4: Complete a Foam Testing Request Form**

To make sure we are carrying out the testing you need, a completed Foam Testing Request Form is required.

A blank template can be downloaded from our website.

# How to Get your Foam Tested: **Produced Foam Test**





# **Step 5: Print a Safety Data Sheet**

Include a copy of the foam concentrate manufacturer's safety data sheet along with your sample, if you have one.

If you don't have an SDS, make sure you include the foam manufacturer's name on your sample. Please note inclusion of an SDS is usually a shipping requirement.



# Step 6: Package & Send

Package your labelled samples, Foam Testing Request Form and Safety Data Sheet, if available, in a suitable box or container and send it to us:

Oil Technics Foam Testing Services Linton Business Park, Gourdon, Montrose, Aberdeenshire, Scotland UK DD10 0NH

An address label template can be downloaded from our website. Need help with shipping? Contact us for more information.



#### **Step 7: Testing & Report**

On receipt of your sample, we'll get to work testing your foam.

We operate a standard 5-working day turnaround or offer an express 24-hour service. Your report will be emailed to you.



#### **Checklist**

To help make sure nothing has been missed for you to have your foam tested, please use the following checklist:

#### **Information needed:**

	Correct testing selected ie Foam Concentrate, Produced Foam, IMO Foam Concentrate or PFAS TOP Assay testing
	Service Level selected ie Standard Service: (5-working days turnaround from receipt of sample) or Express Service (24-hour turnaround from receipt of sample)
	Correct amount of foam samples taken For each produced foam concentrate test sample, we require 1 litre of foam concentrate, 1 Litre of produced foam and 1 litre of induction water
П	Form samples correctly labelled

#### **Documentation needed:**

Foam Testing Request Form completed ensuring all required information is included

including foam type, sample location, foam concentration (%), etc

■ SDS printed

if available. If you don't have an SDS, make sure you include the foam manufacturer's name on your sample.

#### Still not sure?

Get in touch and our team can help with any questions: